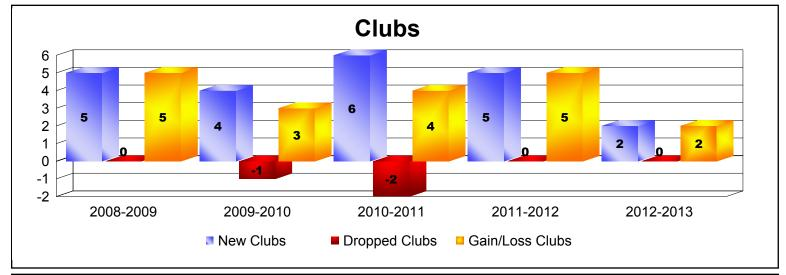
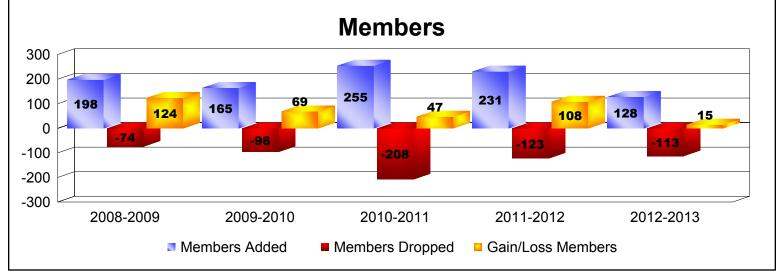
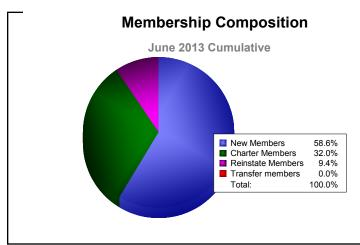
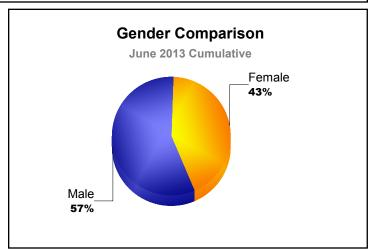
District 130 As of June 2013 Cumulative

| Year | New Clubs | Dropped Clubs | Gain/ Loss Clubs | New Members | Charter Members | Reinstate Members | Transfer Members | Total Member Added | Total Members Dropped | Gain/ Loss Members |
|-----------|--------------|------------------|------------------------|----------------|--------------------|----------------------|---------------------|--------------------------|-----------------------------|--------------------------|
| 2008-2009 | 5 | 0 | 5 | 70 | 126 | 2 | 0 | 198 | -74 | 124 |
| 2009-2010 | 4 | -1 | 3 | 69 | 94 | 1 | 1 | 165 | -96 | 69 |
| 2010-2011 | 6 | -2 | 4 | 93 | 136 | 26 | 0 | 255 | -208 | 47 |
| 2011-2012 | 5 | 0 | 5 | 123 | 104 | 3 | 1 | 231 | -123 | 108 |
| 2012-2013 | 2 | 0 | 2 | 75 | 41 | 12 | 0 | 128 | -113 | 15 |
| Average | 4 | -1 | 4 | 86 | 100 | 9 | 0 | 195 | -123 | 73 |









MBR0065 Page 1 of 1 9/12/2013 11:17:43AM